The Twits

Book Study Week 2



For the next couple of weeks we will be studying The Twits by Roald Dahl. You may have read it before – this should help you when completing the activities.

We have uploaded a scanned copy of the text to the website. You can also find an expressive audio version of the story here:

Part 1: https://www.youtube.com/watch?v=nFDDJkvNBis

Part 2: <u>https://www.youtube.com/watch?v=nFDDJkvNBis</u>

Monday

Read 'Mr Twit Gets a Horrid Shock' and answer these questions:

Was Mr Twit stung by a giant wasp?

Did Mrs Twit make a noise when she came floating down?

What was Mr Twit celebrating with?

What did Mrs Twit hit Mr Twit with?

Read 'The House, the Tree and the Monkey Cage and answer these questions:

Why does Mr Twit grow spiky thistles in his garden?

What does Mr and Mrs Twit's house look like?

Why didn't Mr Twit want windows?

Read 'Hugtight Sticky Glue'

Over the past few weeks, you have learned all about persuasive writing. Using what you have learned, create an advert in the box below for

Hugtight Sticky Glue

What are the advantages? What can it be used for? (come up with three different ideas) How much is it? Come up with a snappy slogan!

Tuesday

Read Four Sticky Little Boys

In the chapter, Mr Twit has a run-in with some unfortunate children! Imagine you are one of the boys and are now being interviewed by the police!



Police Witness Statement		
When did the incident happen?		
What had Mr Twit been doing before the incident?		
Who were you with and what did you do on Tuesday evening?		
the new years and that and year at on the angle terming.		
What did Mr Twit do when he found you on Wednesday morning?		
what all the twite do where he journa you on weates day morning?		
How do you feel about the incident?	Please draw a picture of the incident for	
	police records.	

Use the police witness statement to write a newspaper article about the incident.

Things to include :

- 💠 a name for the paper
- * a great headline
- a quote from one of the boys or Mr/Mrs Twit!

Challenge :


Can you create your article on the computer?

Here is an example of how you might set out your article.		Planning notes
Date Paper name Price		Ideas for the newspaper's name:
Headline		Headline ideas:
Article	Article	Things to include in the article:
	Picture	

Wednesday

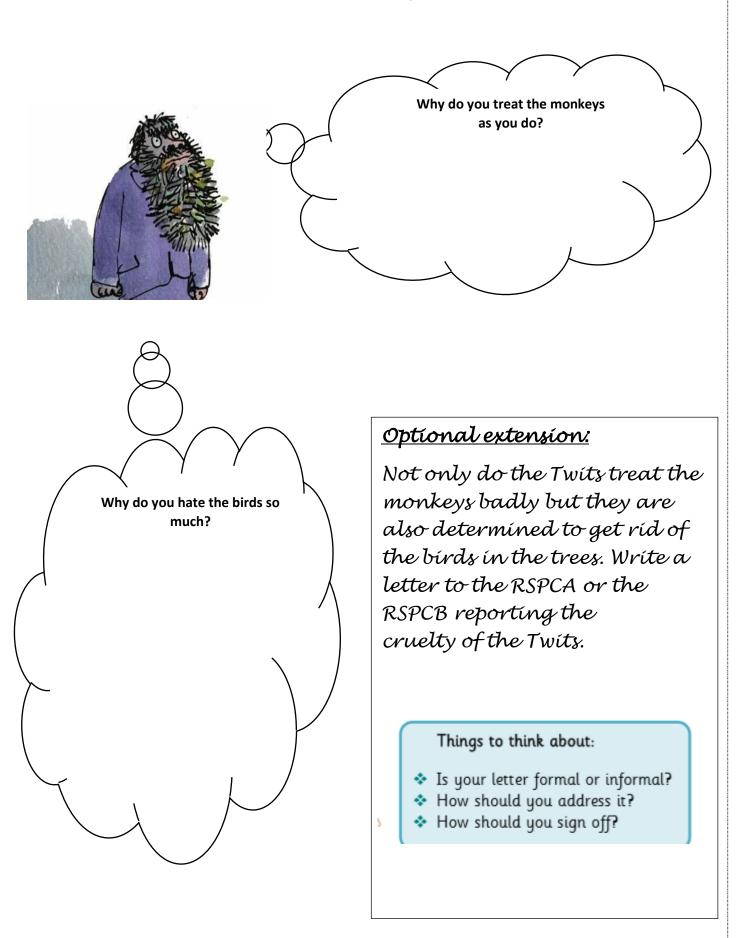
Read The Great Upside Down Monkey Circus and The Roly Poly Bird to the Rescue.

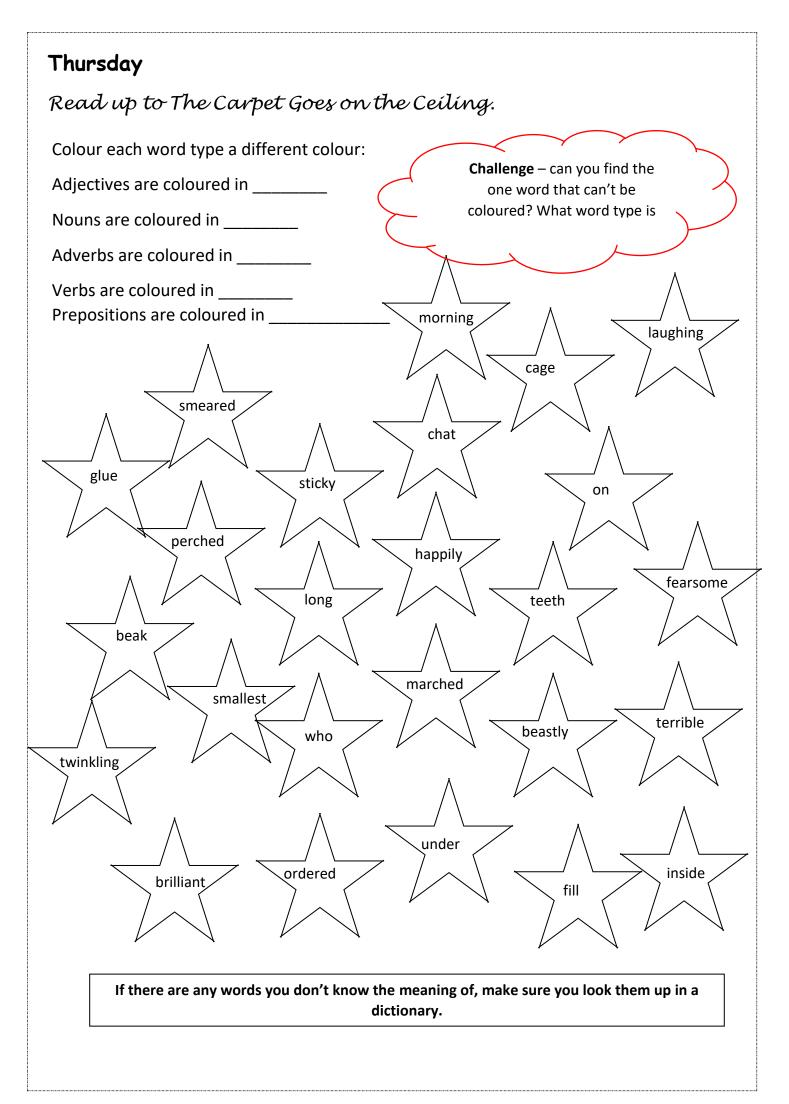
In the chapter The Great Upside Down Monkey Circus, we begin to learn about the way the Twits treat the monkeys. Imagine you are Muggle-Wump the monkey. Answer these questions to explain what is happening and how you are feeling.



Wednesday

Now imagine you are Mr Twit. Answer the questions to explain your actions and how you ard feeling.





Friday

Finish reading the rest of the book. Write a book review! Make it as bright, colourful and detailed as you can! Give it a border and add drawings. Use the template or create your own.

