The Twits

Book Study Week 2



For the next couple of weeks we will be studying The Twits by Roald Dahl. You may have read it before – this should help you when completing the activities.

We have uploaded a scanned copy of the text to the website. You can also find an expressive audio version of the story here:

Part 1: https://www.youtube.com/watch?v=nFDDJkvNBis

Part 2: https://www.youtube.com/watch?v=nFDDJkvNBis

Monday
Read 'Mr Twit Gets a Horrid Shock' and answer these questions:
Was Mr Twit stung by a giant wasp ?
Did Mrs Twit make a noise when she came floating down?
What was Mr Twit celebrating with?
What did Mrs Twit hit Mr Twit with?
Read 'The House, the Tree and the Monkey Cage and answer these questions:
Why does Mr Twit grow spiky thistles in his garden?
What does Mr and Mrs Twit's house look like?
Why didn't Mr Twit want windows?
wity didire Mil Twie want windows:

Read 'Hugtight Sticky Glue'

Over the past few weeks, you have learned all about persuasive adverts.

Using what you have learned, create an advert in the box below for

Hugtight Sticky Glue

What are the advantages?
What can it be used for? (come up with three different ideas)
How much is it?
Come up with a snappy slogan!

Come up with a snappy slogan!					

Tuesday

Read Four Sticky Little Boys

In the chapter, Mr Twit has a run-in with some unfortunate children! Imagine you are one of the boys and are now being interviewed by the police!



Police Witness Statement							
When did the incident happen?							
What had Mr Twit been doing before the incident?							
Who were you with and what did you do on Tuesday evening?							
When did Ma Turis de colors he found on a service 2							
What did Mr Twit do when he found you on Wednesday morning?							
How do you feel about the incident?	Please draw a picture of the incident for police records.						

Use the police witness statement to write a newspaper article about the incident.


Things to include :

- a name for the paper
- a great headline
- a quote from one of the boys or Mr/Mrs
 Twit!

Challenge :

Can you create your article on the computer?

Here is an example of h out your a		Planning notes
Date Paper name Price		Ideas for the newspaper's name:
Headl	ine	Headline ideas:
Article	Article	Things to include in the article:
	Picture	



Wednesday

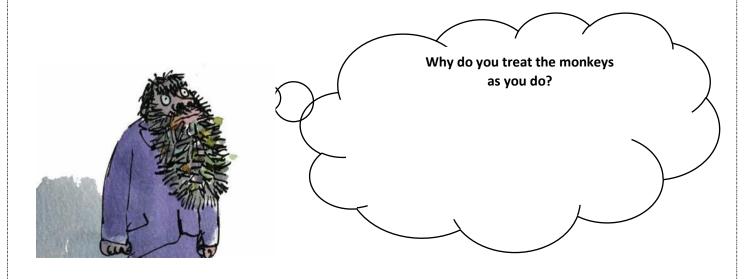
Read The Great Upside Down Monkey Circus and The Roly Poly Bird to the Rescue.


In the chapter The Great Upside Down Monkey Circus, we begin to learn about the way the Twits treat the monkeys. Imagine you are Muggle-Wump the monkey. Answer these questions to explain what is happening and how you are feeling.



Wednesday

Now imagine you are Mr Twit. Answer the questions to explain your actions and how you ard feeling.





Optional extension:

Not only do the Twits treat the monkeys badly but they are also determined to get rid of the birds in the trees. Write a letter to the RSPCA or the RSPCB reporting the cruelty of the Twits.

Things to think about:

- Is your letter formal or informal?
- * How should you address it?
- How should you sign off?

Thursday Read up to The Carpet Goes on the Ceiling. Colour each word type a different colour: Challenge – can you find the Adjectives are coloured in _____ one word that can't be coloured? What word type is Nouns are coloured in _____ Adverbs are coloured in Verbs are coloured in Prepositions are coloured in morning laughing cage smeared chat glue sticky on perched happily fearsome long teeth beak marched smallest terrible beastly who twinkling under inside ordered brilliant, fill If there are any words you don't know the meaning of, make sure you look them up in a dictionary.

Friday

Finish reading the rest of the book. Write a book review! Make it as bright, colourful and detailed as you can! Give it a border and add drawings. Use the template or create your own.

